# LINEA DOMO



# **TEXAN**

Beautifully bold.

PREMIUM QUALITY PREMIUM EXPERIENCE

25 YEAR STRUCTURAL WARRANTY

PROUDLY AUSTRALIAN OWNED BRAND

**ELECTRIC RECLINER** 

LIFT CHAIR OPTION

HOME THEATRE OPTIONS

The Texan range brings all the character of classic lounge suite design to your home, backed by the confidence that only Linea Domo can deliver.

#### CUSTOM MADE FOR YOU

Available in 100% top grain leather in over 70 colors, together with a wide range of options from Linea Domo Select fabric range, as well as from local suppliers.

#### GALVANISED STEEL FRAME SEAT

Feelux products feature steel frames which are stronger, lighter and more durable.

## INJECTION-MOULDED SEAT FOAM

A superior foam for consistent comfort.



#### ER 106cm (W)

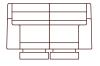




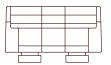
#### 2 (ERER) 170cm (W)



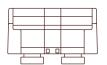
#### 2.5 (ERER) 210cm (W)



#### 3 (ERER) 230cm (W)



#### 2 (ERER) - STRAIGHT SMART H/T 212cm (W)



## ER (1ARM&LHF) 85cm (W)



#### 1.5ER (1ARM&LHF) 105cm (W)



#### 2 (ER) (1ARM&LHF) 145cm (W)



#### 2.5 (ER) (1ARM&LHF) 185cm (W)





#### CHAISE (LHF) 105cm (W) 170cm (D)



#### 1S NO ARM 60cm (W)



### 3 (ER) (1ARM&LHF) 205cm (W)

0





### 1.5S NO ARM 80cm (W)



#### STRAIGHT SMART H/T 42cm (W) WEDGE SMART H/T 38 / 50cm (W)



CORNER 120cm (W)



# STANDARD PLASTIC LEG 1.2cm (H)





All pieces with 1 arm are available either LHF or RHF.

Please note: Our products are handcrafted. Specifications shown in these line drawings are correct at the time of printing. Dimensions and specifications are subject to change and should be used as a general guide only.